



#### **Arabic Benchmark Test**

## اختبار اللغة العربية المعياري

# The Attainment Report Based on Expected Benchmark Ranges

تقرير التحصيل بناء على نطاقات قياس الأداء المتوقع



School Name 2022-2023

Release Date: 2023-12-23

www.abt-assessments.com

support@abt-assessments.com



































#### !What is A.B.T assessments

- In order to deliver the Arabic/Islamic/Social Studies and Reading to students, we follow the international standards in all our Benchmark ...Tests
  - A.B. T is an online Benchmark assessment for the subjects of the Arabic language, Islamic Education, Social studies, and Reading for Arabs and Non-Arabs in the UAE, Qatar, KSA, Egypt, Oman, Kuwait, ...Bahrain and the rest of the world
    - There are three assessments during the year: September Round • ...February Round May Round
- **High-Quality** assessments to measure students' skills and accurately ..reflect their knowledge
- The reports are generated from the baseline assessment and the end of-year assessment, outlining student progress and attainment ...throughout the year
- **Each student** will have an individual report generated for them after ...each assessment
  - This data will be represented in chart form and will show analysis

    ...based on internal and external benchmarks
- An overall school report will be generated based on attainment and ...progress for each year group and level
- There is a comparison report between the schools according to the ...curriculums, Grades, Boys & Girls, SEN and the countries
  - The Growth reports available also to measure the progress trends
    ...over time
- The assessments for Arabs and Non-Arabs from Grade 1 to Grade 12 •

**Understand - Evaluate - Apply your knowledge** 

### **Attainment Ranges**


	Below curricul	lum standards	In line with curriculum standards	Above	curriculum sta	ndards
Grade 1 - 9	0	49	50-69		70-100	
<b>Grade 10 - 12</b>	0-	59	60-69		70-100	
	Very Weak	Weak	Acceptable	Good	Very Good	Outstanding
	Few (up to 15%) students attain levels that are in line with curriculum Standards.	Less than three- quarters (75%) of students attain levels that are at least in line with curriculum standards.	If at least 75% of students are attaining at or above the curriculum standards stated in this column.	If at least 50% of the students are at or above the curriculum standards in this column.	If at least 61% of the students are at or above the standards stated in this column.	If at least 75% of the students are at or above the standards stated in this column.

#### Skills Ranges

#### Grade 1-9 Ranges



Grade 10 - 12 Ranges





# In this report, we analyse the below points

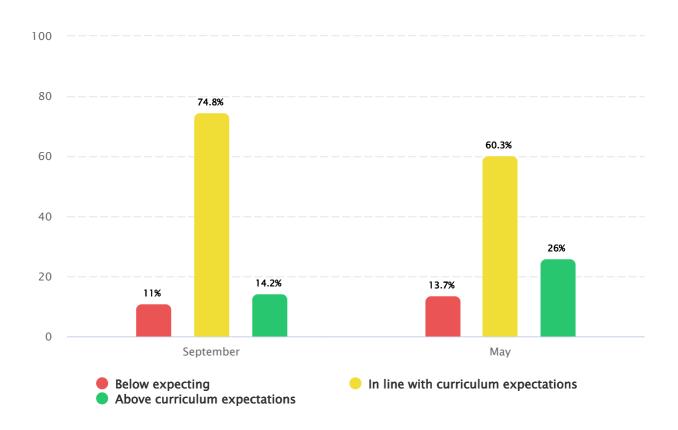
Overall data for the selected Grade/Grades Showing the progress and the attainment from the starting point including below, inline and above the curriculum expectations.	
Skills analysis to Showing the progress and the attainment for the four skills from the starting point for Reading, Listening, Writing and Speaking.	
Gender analysis for Boys and Girls Showing the progress and the attainment from the starting point including below, inline and above the curriculum expectations.	Å
Students of determination to the progress and the attainment from the starting point including below, inline and showing above the curriculum expectations.	
Local Students to showing the progress and the attainment from the starting point including below, inline and above the curriculum expectations for Emirati, Qatari, Bahraini, Saudi, Kuwaiti, Egyptian, Omani or globally.	* E39935

# Attainment Grade 3 / Year 4 Arabic for Non-Arabs - 2022/2023

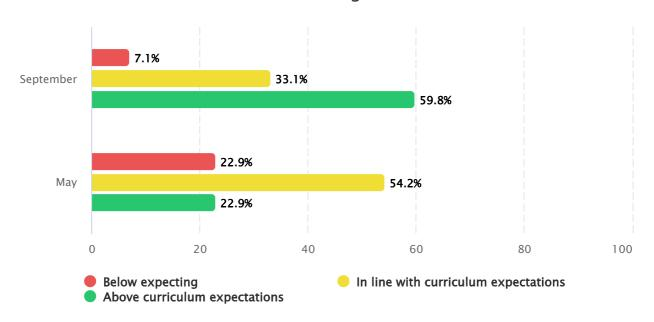
#### **Arabic for Non-Arabs results**

#	В	B+	D	Total
Below	1 Students = 16.67%	5 Students = 20%	12 Students = 12%	18
Inline	2 Students = 33.33%	14 Students = 56%	63 Students = 63%	79
Above	3 Students = 50%	6 Students = 24%	25 Students = 25%	34

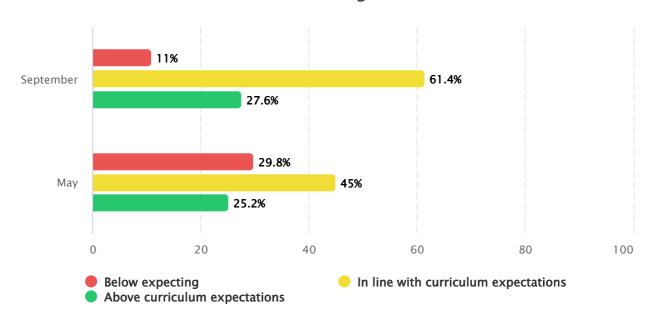
Assessment	Below	Inline	Above	Total
September	14 Students 11 %	95 Students 74.8 %	18 Students 14.2 %	127 Students Acceptable
May	18 Students 13.7 %	79 Students 60.3 %	34 Students 26 %	131 Students Acceptable



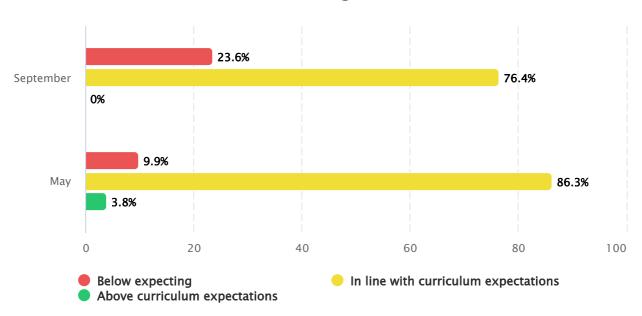
Assessment (Reading)	Below	Inline	Above	Total
September	9 Student	42 Student	76 Student	127
May	30 Student	71 Student	30 Student	131



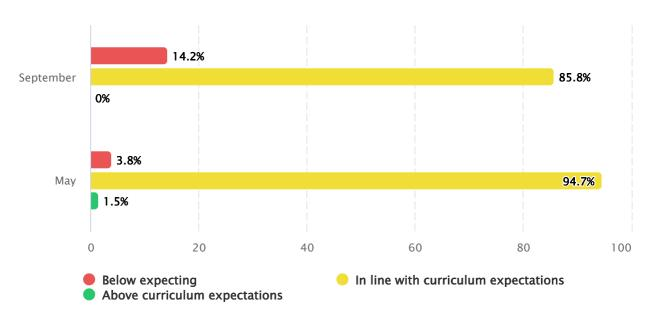
Assessment (Listening)	Below	Inline	Above	Total
September	14 Student	78 Student	35 Student	127
May	39 Student	59 Student	33 Student	131



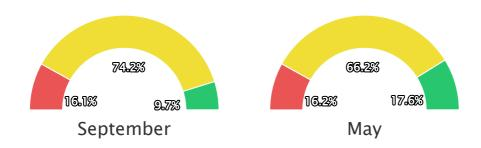
Assessment (Writing)	Below	Inline	Above	Total
September	30 Student	97 Student	0 Student	127
May	13 Student	113 Student	5 Student	131



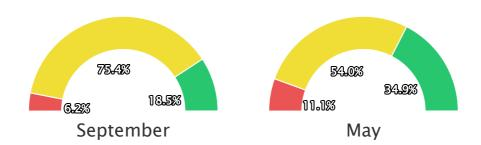
Assessment (Speaking)	Below	Inline	Above	Total
September	18 Student	109 Student	0 Student	127
May	5 Student	124 Student	2 Student	131



Assessment (Boys)	Below	Inline	Above	Total
September	10 Student	46 Student	6 Student	62
May	11 Student	45 Student	12 Student	68



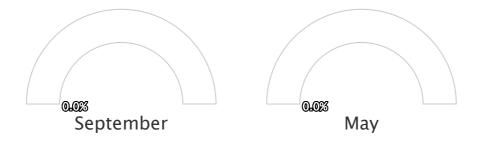
Assessment (Girls)	Below	Inline	Above	Total
September	4 Student	49 Student	12 Student	65
May	7 Student	34 Student	22 Student	63



Assessment (SEN)	Below	Inline	Above	Total
September	3 Student	0 Student	0 Student	3
May	3 Student	0 Student	0 Student	3



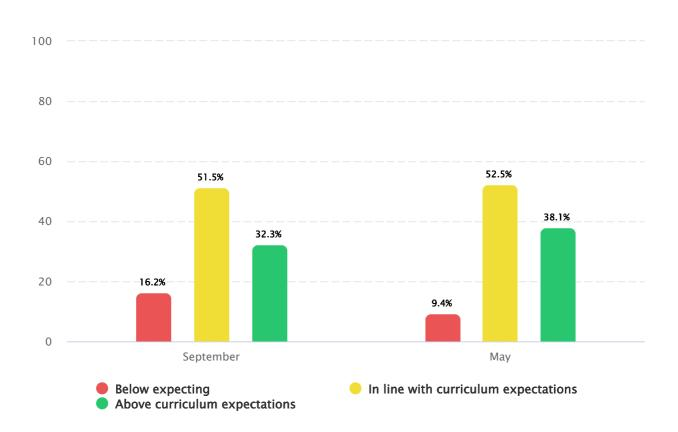
Assessment (G&T)	Below	Inline	Above	Total
September	0 Student	0 Student	0 Student	0
May	0 Student	0 Student	0 Student	0



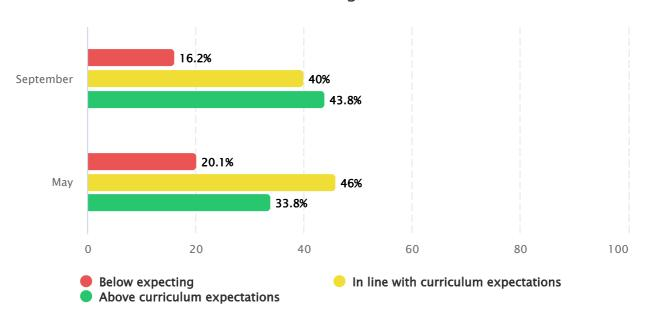
# Attainment Grade 4 / Year 5 Arabic for Non-Arabs - 2022/2023

#	В	B+	D	D+	Total
Below	0 Students = 0%	4 Students = 19.05%	2 Students = <b>6.06</b> %	7 Students = 10.77%	13
Inline	14 Students = <b>70</b> %	10 Students = 47.62%	20 Students = 60.61%	29 Students = 44.62%	73
Above	6 Students = 30%	7 Students = 33.33%	11 Students = 33.33%	29 Students = 44.62%	53

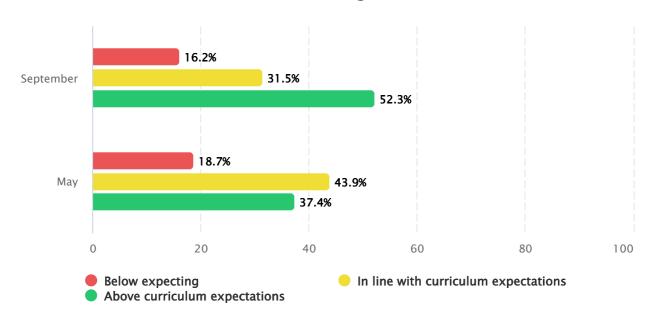
Assessment	Below	Inline	Above	Total
September	21 Students 16.2 %	67 Students 51.5 %	42 Students 32.3 %	130 Students Acceptable
May	13 Students 9.4 %	73 Students 52.5 %	53 Students 38.1 %	139 Students Acceptable



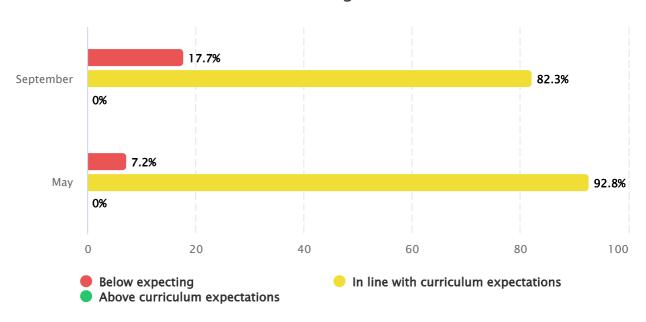
Assessment (Reading)	Below	Inline	Above	Total
September	21 Student	52 Student	57 Student	130
May	28 Student	64 Student	47 Student	139



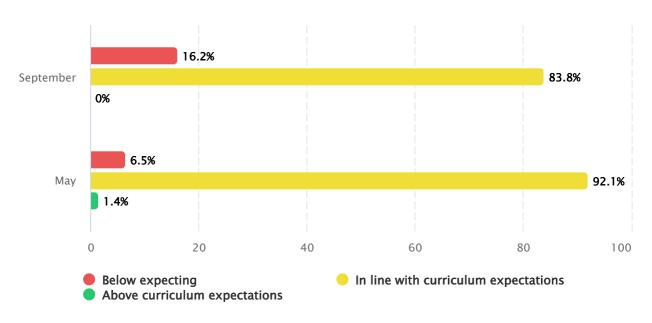
Assessment (Listening)	Below	Inline	Above	Total
September	21 Student	41 Student	68 Student	130
May	26 Student	61 Student	52 Student	139



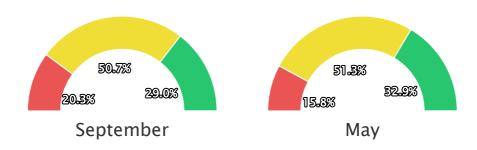
Assessment (Writing)	Below	Inline	Above	Total
September	23 Student	107 Student	0 Student	130
May	10 Student	129 Student	0 Student	139



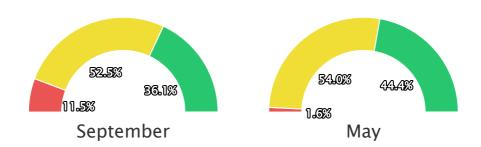
Assessment (Speaking)	Below	Inline	Above	Total
September	21 Student	109 Student	0 Student	130
May	9 Student	128 Student	2 Student	139




Assessment (Boys)	Below	Inline	Above	Total
September	14 Student	35 Student	20 Student	69
May	12 Student	39 Student	25 Student	76




Assessment (Girls)	Below	Inline	Above	Total
September	7 Student	32 Student	22 Student	61
May	1 Student	34 Student	28 Student	63



Assessment (SEN)	Below	Inline	Above	Total
September	4 Student	0 Student	0 Student	4
May	4 Student	0 Student	0 Student	4



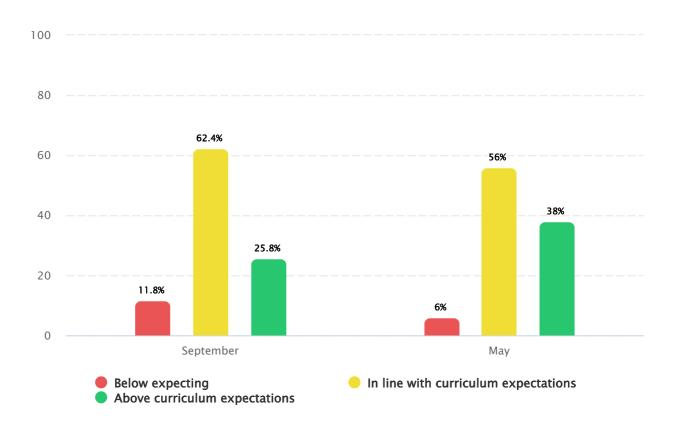
Assessment (G&T)	Below	Inline	Above	Total
September	0 Student	0 Student	0 Student	0
May	0 Student	0 Student	0 Student	0



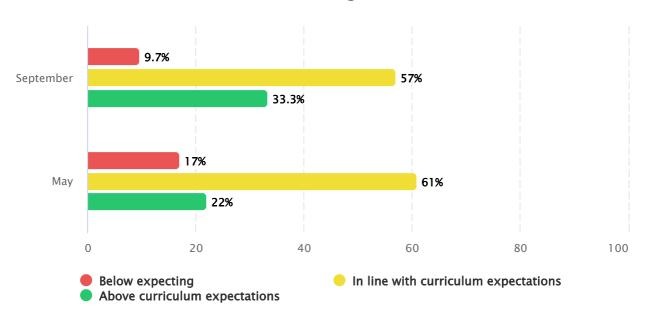
# Attainment Grade 5 / Year 6 Arabic for Non-Arabs - 2022/2023

#	В	B+	D	D+	Total
Below	0 Students = 0%	0 Students = 0%	0 Students = 0%	6 Students = 12.24%	6
Inline	7 Students = 43.75%	10 Students = 90.91%	15 Students = 62.5%	24 Students = 48.98%	56
Above	9 Students = 56.25%	1 Students = 9.09%	9 Students = <b>37.5</b> %	19 Students = 38.78%	38

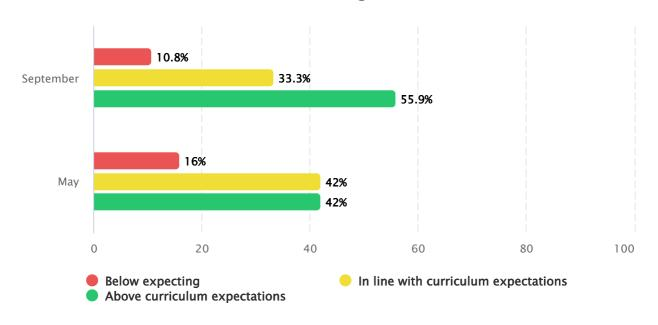
Assessment	Below	Inline	Above	Total
September	11 Students 11.8 %	58 Students 62.4 %	24 Students 25.8 %	93 Students Acceptable
May	6 Students 6 %	56 Students 56 %	38 Students 38 %	100 Students Acceptable



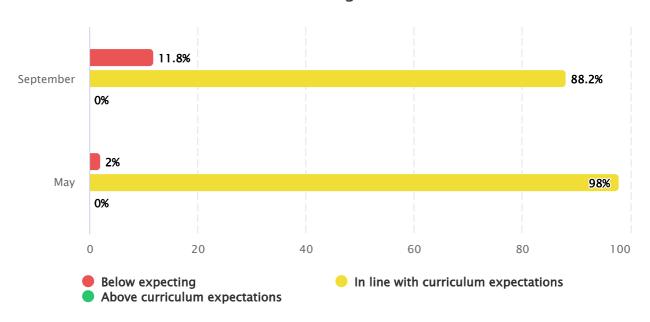
Assessment (Reading)	Below	Inline	Above	Total
September	9 Student	53 Student	31 Student	93
May	17 Student	61 Student	22 Student	100



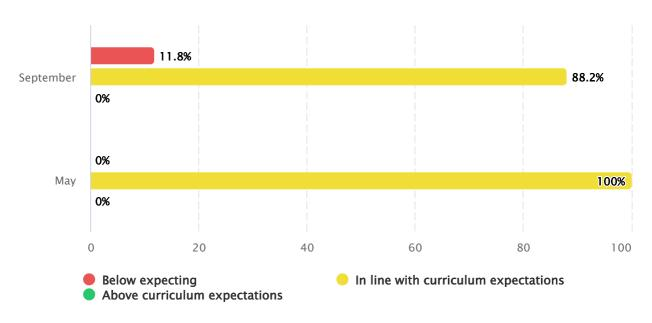
Assessment (Listening)	Below	Inline	Above	Total
September	10 Student	31 Student	52 Student	93
May	16 Student	42 Student	42 Student	100



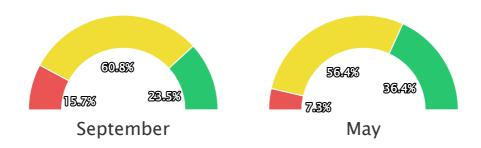
Assessment (Writing)	Below	Inline	Above	Total
September	11 Student	82 Student	0 Student	93
May	2 Student	98 Student	0 Student	100



Assessment (Speaking)	Below	Inline	Above	Total
September	11 Student	82 Student	0 Student	93
May	0 Student	100 Student	0 Student	100



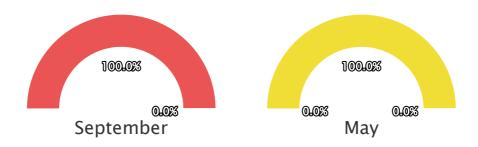
Assessment (Boys)	Below	Inline	Above	Total
September	8 Student	31 Student	12 Student	51
May	4 Student	31 Student	20 Student	55




Assessment (Girls)	Below	Inline	Above	Total
September	3 Student	27 Student	12 Student	42
May	2 Student	25 Student	18 Student	45



Assessment (SEN)	Below	Inline	Above	Total
September	1 Student	0 Student	0 Student	1
May	0 Student	1 Student	0 Student	1



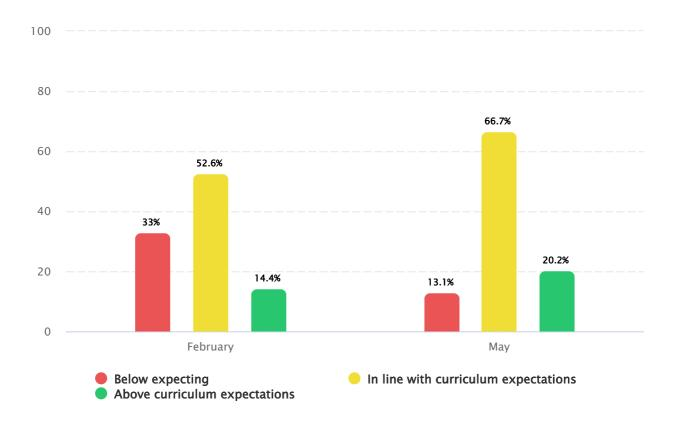
Assessment (G&T)	Below	Inline	Above	Total
September	0 Student	0 Student	0 Student	0
May	0 Student	0 Student	0 Student	0



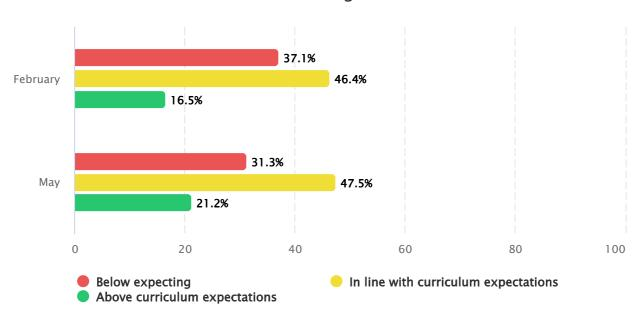
# Attainment Grade 6 / Year 7 Arabic for Non-Arabs - 2022/2023

#	В	B+	D	D+	Total
Below	5 Students = 15.15%	5 Students = 10.87%	3 Students = 18.75%	0 Students = 0%	13
Inline	21 Students = 63.64%	30 Students = 65.22%	11 Students = 68.75%	4 Students = 100%	66
Above	7 Students = 21.21%	11 Students = 23.91%	2 Students = 12.5%	0 Students = 0%	20

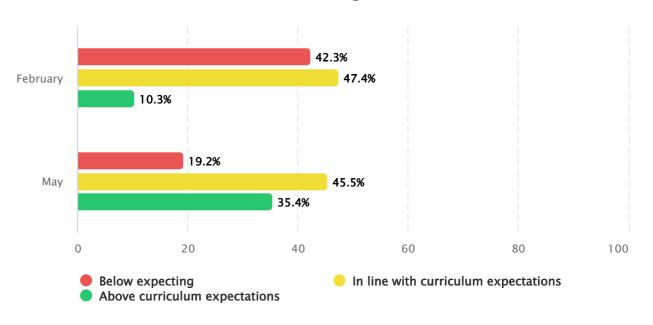
Assessment	Below	Inline	Above	Total
February	32 Students 33 %	51 Students 52.6 %	14 Students 14.4 %	97 Students Weak
May	13 Students 13.1 %	66 Students 66.7 %	20 Students 20.2 %	99 Students Acceptable



Assessment (Reading)	Below	Inline	Above	Total
February	36 Student	45 Student	16 Student	97
May	31 Student	47 Student	21 Student	99

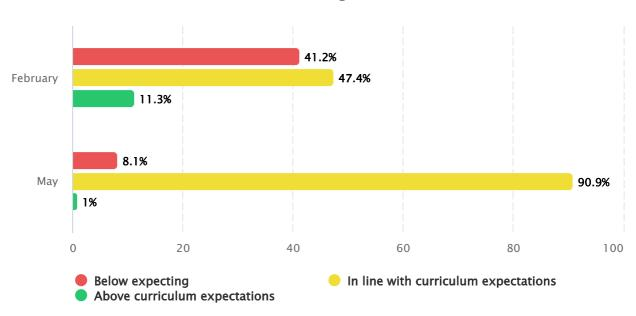


Assessment (Listening)	Below	Inline	Above	Total
February	41 Student	46 Student	10 Student	97
May	19 Student	45 Student	35 Student	99

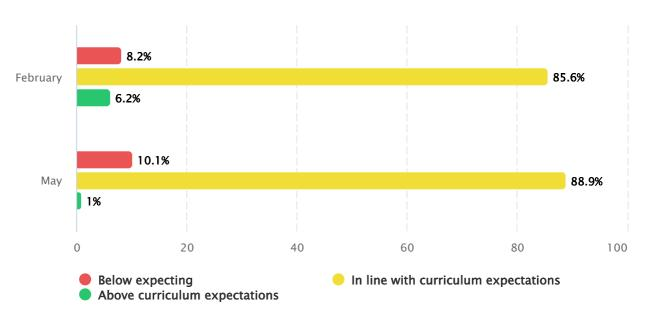


Assessment (Writing)	Below	Inline	Above	Total
February	40 Student	46 Student	11 Student	97
May	8 Student	90 Student	1 Student	99

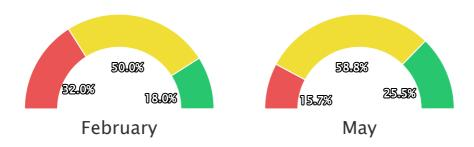




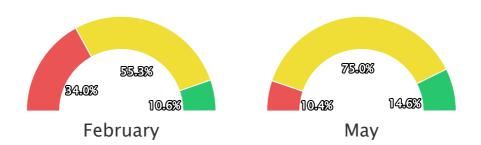
Assessment (Speaking)	Below	Inline	Above	Total
February	8 Student	83 Student	6 Student	97
May	10 Student	88 Student	1 Student	99



Assessment (Boys)	Below	Inline	Above	Total
February	16 Student	25 Student	9 Student	50
May	8 Student	30 Student	13 Student	51



Assessment (Girls)	Below	Inline	Above	Total
February	16 Student	26 Student	5 Student	47
May	5 Student	36 Student	7 Student	48



Assessment (SEN)	Below	Inline	Above	Total
February	5 Student	1 Student	0 Student	6
May	3 Student	2 Student	0 Student	5



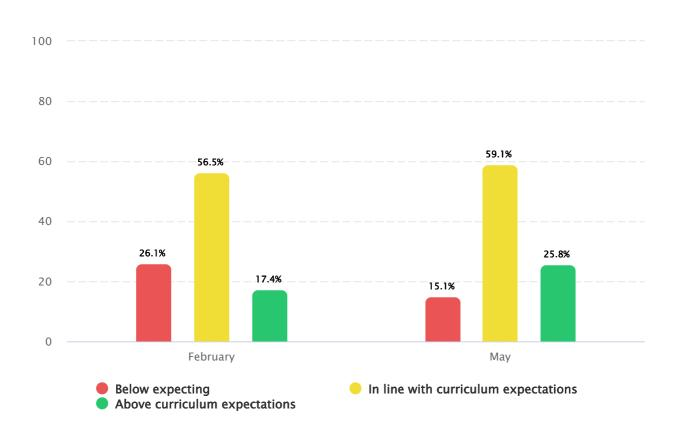
Assessment (G&T)	Below	Inline	Above	Total
February	0 Student	0 Student	0 Student	0
May	0 Student	0 Student	0 Student	0



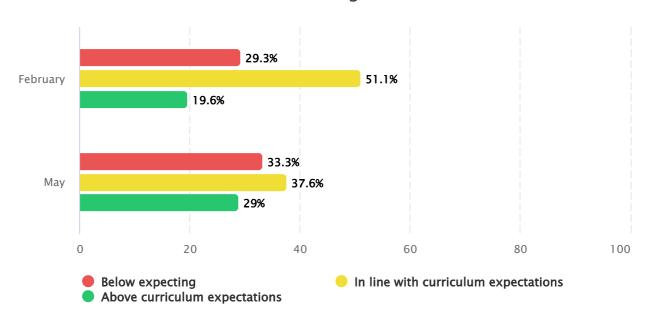
# Attainment Grade 7 / Year 8 Arabic for Non-Arabs - 2022/2023

#	В	B+	D	D+	Total
Below	3 Students = 12%	5 Students = 14.71%	6 Students = 18.75%	0 Students = 0%	14
Inline	13 Students = <b>52</b> %	18 Students = <b>52.94</b> %	22 Students = 68.75%	2 Students = 100%	55
Above	9 Students = 36%	11 Students = 32.35%	4 Students = 12.5%	0 Students = 0%	24

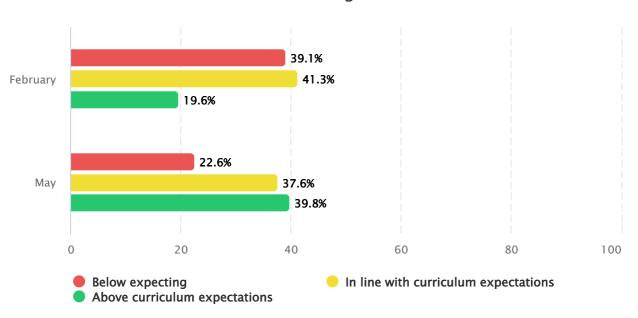
Assessment	Below	Inline	Above	Total
February	24 Students 26.1 %	52 Students 56.5 %	16 Students 17.4 %	92 Students Weak
May	14 Students 15.1 %	55 Students 59.1 %	24 Students 25.8 %	93 Students Acceptable



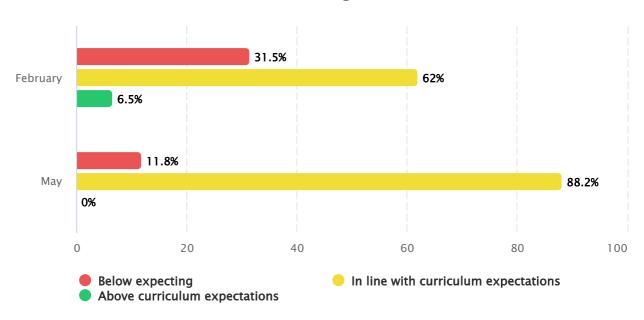
Assessment (Reading)	Below	Inline	Above	Total
February	27 Student	47 Student	18 Student	92
May	31 Student	35 Student	27 Student	93



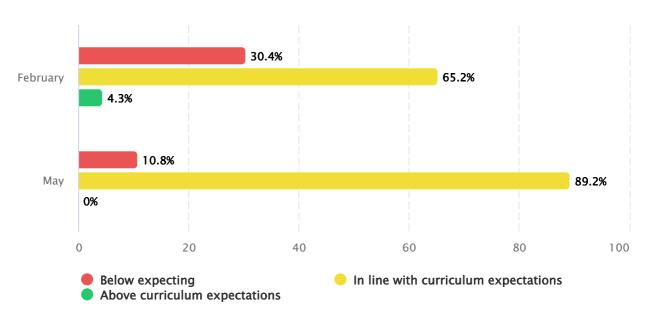
Assessment (Listening)	Below	Inline	Above	Total
February	36 Student	38 Student	18 Student	92
May	21 Student	35 Student	37 Student	93



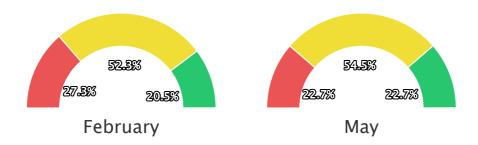
Assessment (Writing)	Below	Inline	Above	Total
February	29 Student	57 Student	6 Student	92
May	11 Student	82 Student	0 Student	93



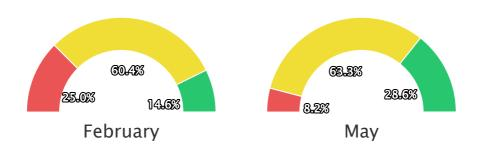
Assessment (Speaking)	Below	Inline	Above	Total
February	28 Student	60 Student	4 Student	92
May	10 Student	83 Student	0 Student	93



Assessment (Boys)	Below	Inline	Above	Total
February	12 Student	23 Student	9 Student	44
May	10 Student	24 Student	10 Student	44



Assessment (Girls)	Below	Inline	Above	Total
February	12 Student	29 Student	7 Student	48
May	4 Student	31 Student	14 Student	49



Assessment (SEN)	Below	Inline	Above	Total
February	5 Student	1 Student	1 Student	7
May	4 Student	2 Student	0 Student	6



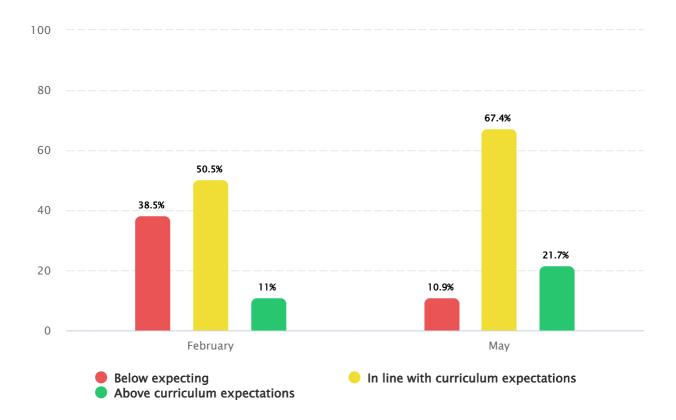
Assessment (G&T)	Below	Inline	Above	Total
February	0 Student	0 Student	0 Student	0
May	0 Student	0 Student	0 Student	0



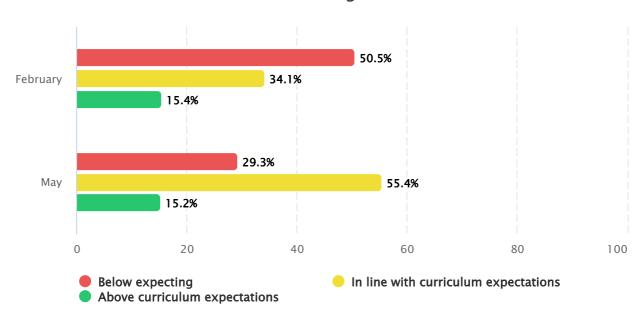
# Attainment Grade 8 / Year 9 Arabic for Non-Arabs - 2022/2023

#	В	B+	D	D+	Total
Below	1 Students = <b>5.26</b> %	1 Students = <b>5.56</b> %	7 Students = 15.91%	1 Students = 9.09%	10
Inline	13 Students = 68.42%	11 Students = 61.11%	31 Students = 70.45%	7 Students = 63.64%	62
Above	5 Students = 26.32%	6 Students = 33.33%	6 Students = 13.64%	3 Students = 27.27%	20

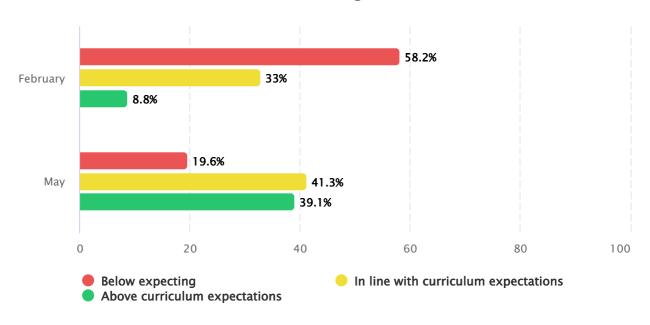
Assessment	Below	Inline	Above	Total
February	35 Students 38.5 %	46 Students 50.5 %	10 Students 11 %	91 Students Weak
May	10 Students 10.9 %	62 Students 67.4 %	20 Students 21.7 %	92 Students Acceptable



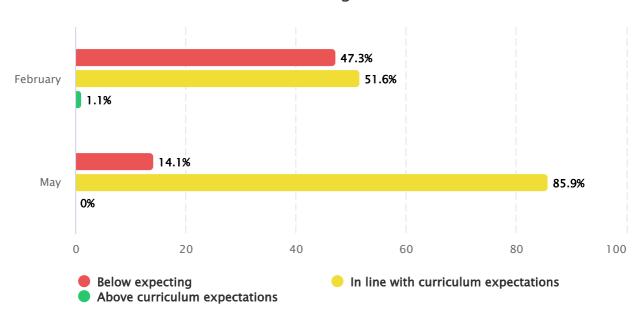
Assessment (Reading)	Below	Inline	Above	Total
February	46 Student	31 Student	14 Student	91
May	27 Student	51 Student	14 Student	92



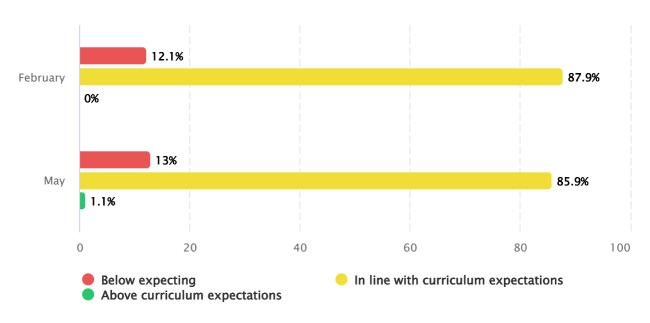
Assessment (Listening)	Below	Inline	Above	Total
February	53 Student	30 Student	8 Student	91
May	18 Student	38 Student	36 Student	92



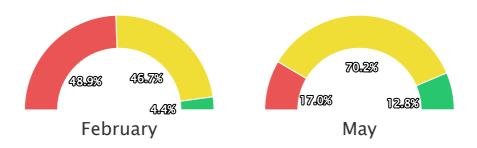
Assessment (Writing)	Below	Inline	Above	Total
February	43 Student	47 Student	1 Student	91
May	13 Student	79 Student	0 Student	92



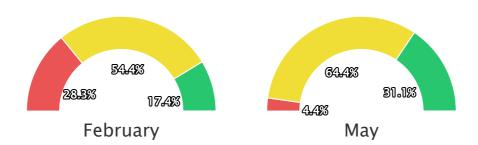
Assessment (Speaking)	Below	Inline	Above	Total
February	11 Student	80 Student	0 Student	91
May	12 Student	79 Student	1 Student	92



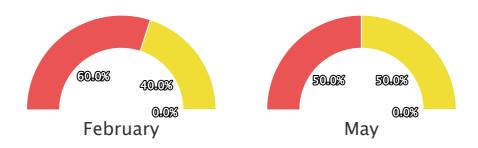
Assessment (Boys)	Below	Inline	Above	Total
February	22 Student	21 Student	2 Student	45
May	8 Student	33 Student	6 Student	47



Assessment (Girls)	Below	Inline	Above	Total
February	13 Student	25 Student	8 Student	46
May	2 Student	29 Student	14 Student	45



Assessment (SEN)	Below	Inline	Above	Total
February	3 Student	2 Student	0 Student	5
May	2 Student	2 Student	0 Student	4



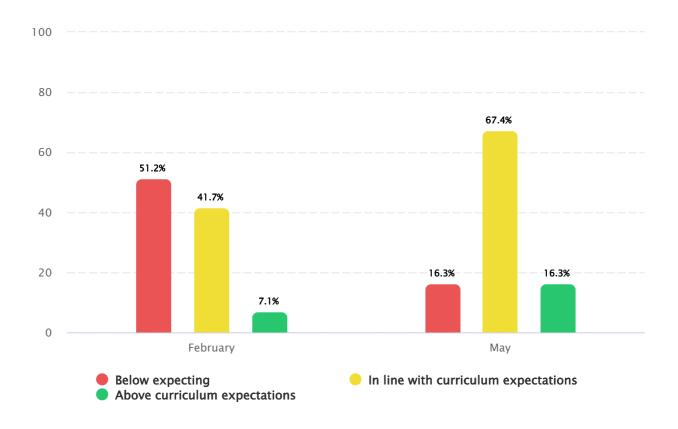
Assessment (G&T)	Below	Inline	Above	Total
February	0 Student	0 Student	0 Student	0
May	0 Student	0 Student	0 Student	0



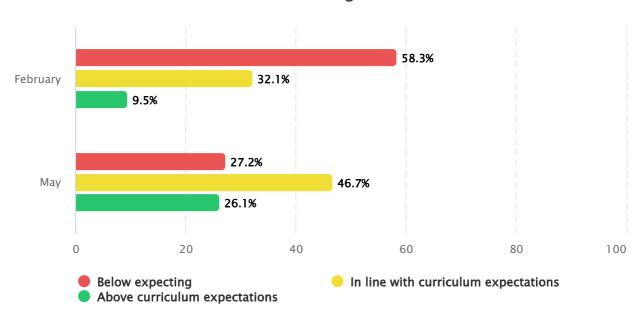
# Attainment Grade 9 / Year 10 Arabic for Non-Arabs - 2022/2023

#	В	B+	D	D+	M	Total
Below	1 Students = 12.5%	5 Students = 27.78%	4 Students = 11.43%	5 Students = 16.13%	0 Students = 0%	15
Inline	7 Students = 87.5%	12 Students = 66.67%	19 Students = 54.29%	24 Students = 77.42%	0 Students = 0%	62
Above	0 Students = 0%	1 Students = 5.56%	12 Students = 34.29%	2 Students = <b>6.45</b> %	0 Students = 0%	15

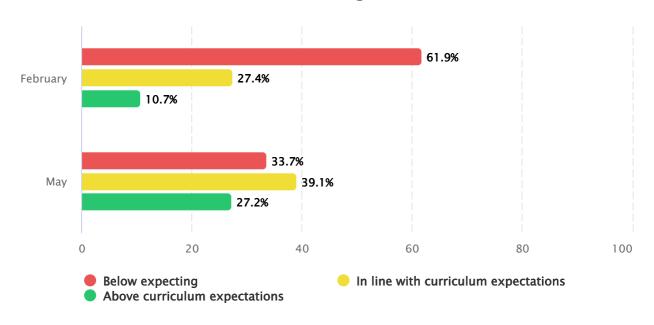
Assessment	Below	Inline	Above	Total
February	43 Students 51.2 %	35 Students 41.7 %	6 Students 7.1 %	84 Students Weak
May	15 Students 16.3 %	62 Students 67.4 %	15 Students 16.3 %	92 Students Acceptable



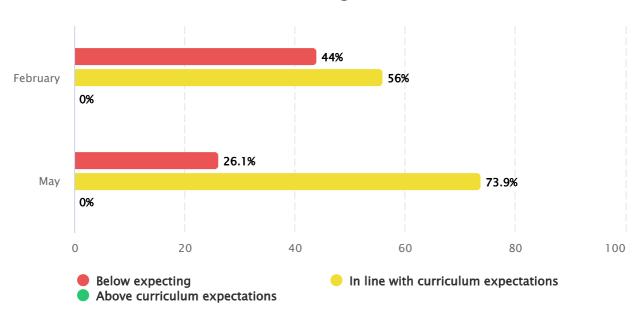
Assessment (Reading)	Below	Inline	Above	Total
February	49 Student	27 Student	8 Student	84
May	25 Student	43 Student	24 Student	92



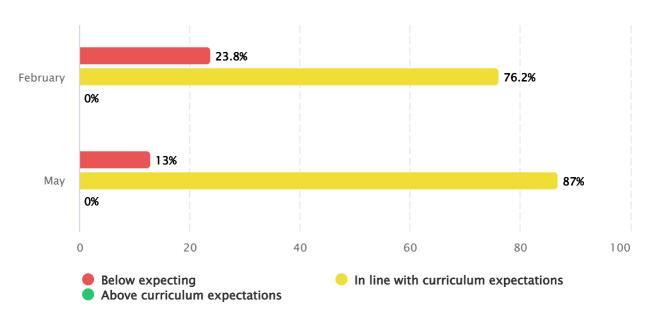
Assessment (Listening)	Below	Inline	Above	Total
February	52 Student	23 Student	9 Student	84
May	31 Student	36 Student	25 Student	92



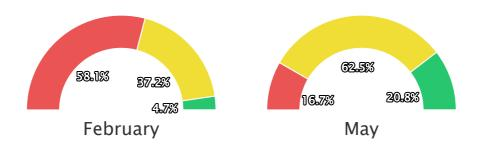
Assessment (Writing)	Below	Inline	Above	Total
February	37 Student	47 Student	0 Student	84
May	24 Student	68 Student	0 Student	92



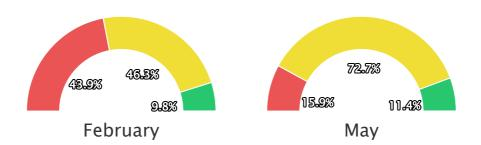
Assessment (Speaking)	Below	Inline	Above	Total
February	20 Student	64 Student	0 Student	84
May	12 Student	80 Student	0 Student	92



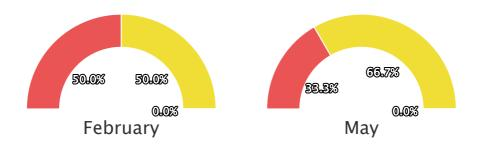
Assessment (Boys)	Below	Inline	Above	Total
February	25 Student	16 Student	2 Student	43
May	8 Student	30 Student	10 Student	48



Assessment (Girls)	Below	Inline	Above	Total
February	18 Student	19 Student	4 Student	41
May	7 Student	32 Student	5 Student	44



Assessment (SEN)	Below	Inline	Above	Total
February	1 Student	1 Student	0 Student	2
May	1 Student	2 Student	0 Student	3



Assessment (G&T)	Below	Inline	Above	Total
February	0 Student	0 Student	0 Student	0
May	0 Student	0 Student	0 Student	0

